Servo-controlled solenoid valve NC, DN 17



A.u.K. Müller

Solenoid valves Control valves Special valves and systems

A.u.K. Müller GmbH& Co. KG Dresdener Str. 162 D-40595 Düsseldorf/Germany

Tel.: +49(0)211-7391-0 Fax: +49(0)211-7391-281

e-mail: info@akmueller.de http://www.akmueller.de

Characteristics

- servo-controlled
- normally closed (NC)
- solenoid replaceable while medium circuitry remains untouched
- suitable for hot water up to 90 °C
- similar performance for alternating- or direct current
- Iong term performance capability
- optimized water hammer characteristic by low noise emission according to EN 60730
- high operating safety by the use of high quality materials and 100% final testing of the products

Series 01.017.521



Description

2/2-way solenoid valve of nominal diameter DN 17 for use with cold and heated potable water and physically and chemically similar media. The valve is servo-controlled and normally closed (NC).

Valves of this design are single chamber straight valves with female thread at in- and outlet.

Coil systems for common voltage and frequency ranges are available.

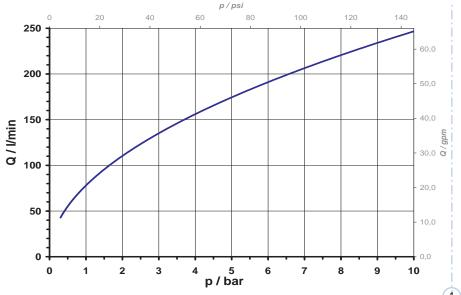
Electrical operating safety is achieved by insulation class F and can be supported by an integrated protective circuit.

By using high quality insulation materials, continuous duty (100 % ED) at higher medium temperatures is possible. Protection against corrosion of inner parts exposed to the medium is achieved by using stainless steel.

Applications

- steam appliances
- dental appliances
- hot / cold drink dispensers
- industrial appliances
- air conditioning
- agricultural implements
- pollution equipment
- temperature equalisers
- dish washers
- ice machines
- washing machines
- water treatment

typical performance curve



© copyright A.u.K. Müller, technical changes reserved

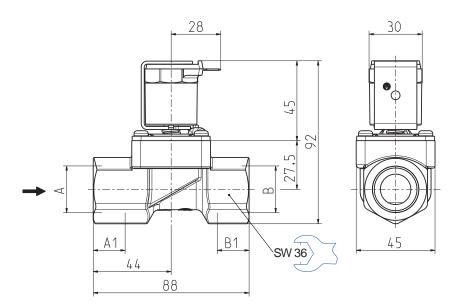
E4505

Servo-controlled solenoid valve NC, DN 17

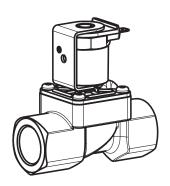


A.u.K. Müller

Series 01.017.521



Materials						
Valve body	brass CW617N					
Plunger guide	stainless steel					
Plunger and spring	stainless steel					
Membrane and sealings	EPDM NBR (on request)					
Coil coating	PBT,PET or epoxy resin					



Options								
Material	Inlet		Outlet		Length	Height	Depth	
	ØA	A1	ØB	B1				
brass	G 3/4 female	18,0	G 3/4 female	18,0	88,0	92,0	45,0	

Ted	chnical	Data	ı		
Туре	solenoid val	ve			
Construction	2/2-way single chamber straight valve, servo-controlled				
Function	NC (normally closed)				
Fitting position	any, preferably with coil upwardly				
Media	cold and heated potable water and physically and chemically similar media				
T-Medium	90	°C max.			
T-Ambient	70 (60	°C max. °C max.USA and coils MS.024, MS.025)			
DN	17	mm			
p-Operating	0,3 - 10	bar			
Cv-value	78	I/min			
Pressure surge	according to	to EN 60730			
Coil type	MS.006, MS.024, MS.025				
Nominal voltages	220 - 240 110 110 - 127 24 12 24 12	V AC V AC V AC V AC V AC V DC V DC	50-60 Hz 50 Hz 60 Hz 50/60 Hz 50/60 Hz		
	other voltages on request				
Voltage tolerance	+10% -15%				
Duty cycle	100%				
Nominal power	8,5 W	13 VA (AC only)			
Protection Type	IP 00 up to IP 68				
Coil connections	flat tabs 6,3 x 0,8 mm plug socket according to EN 175301-803 (IP65), several cable connections (IP67, IP68)				
Insulation class	F	according to EN 60730			
Protection class	I	according to EN 60730 (for incorporation in class I)			

