Servo-controlled solenoid valve NC, DN 21



A.u.K. Müller

Solenoid valves Control valves Special valves and systems

A.u.K. Müller GmbH & Co. KG Dresdener Str. 162 D-40595 Düsseldorf/Germany

Tel.: +49(0)211-7391-0 Fax: +49(0)211-7391-281

e-mail: info@akmueller.de Internet: www.akmueller.de

Characteristics

- servo-controlled
- normally closed (NC)
- solenoid replaceable while medium circuit remains untouched
- suitable for hot water up to 90 °C
- similar performance for alternating- or direct current
- Iong term performance capability
- optimized water hammer characteristic by low noise emission according to EN 60730
- high operating safety by the use of high quality materials and 100% final testing of the products

Series 01.021.126



Description

2/2-way solenoid valve of nominal diameter DN 21 for use with cold and heated potable water and physically and chemically similar media. The valve is servo-controlled and normally closed (NC).

Valves of this design are single chamber straight valves.

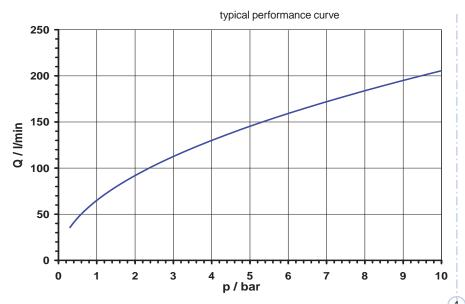
Coil systems for common voltage and frequency ranges are available.

Electrical operating safety is achieved by insulation class F and can be supported by an integrated protective circuit.

By using high quality insulation materials, continuous duty (100 % ED) at higher medium temperatures is possible. The glass fibre reinforced polyamide valve body persists hot water. Protection against corrosion of inner parts exposed to the medium is achieved by using stainless steel.

Applications

- steam appliances
- dental appliances
- hot / cold drink dispensers
- industrial appliances
- air conditioning
- agricultural implements
 - pollution equipment
 - temperature equalisers
 - dish washers
 - ice machines
 - washing machines
 - water treatment

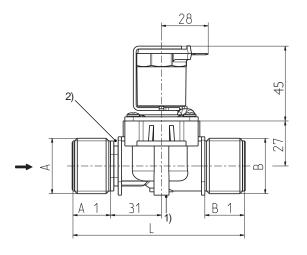


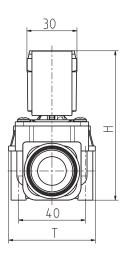
Servo-controlled solenoid valve NC, DN 21



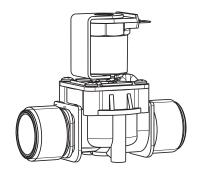
A.u.K. Müller

Series 01.021.126





| Materials | | | | | |
|-----------------------|---|--|--|--|--|
| Valve body | PA 66 glass fibre reinforced PPE on request PEI on request (T-medium max. 30 °C) | | | | |
| Plunger guide | stainless steel | | | | |
| Plunger and spring | stainless steel | | | | |
| Membrane and sealings | EPDM NBR (on request) VMQ (on request) | | | | |
| Coil coating | PBT,PET or epoxy resin | | | | |



| Тес | chnical | Data | ı | |
|-------------------|---|---|--|--|
| Туре | solenoid val | ve | | |
| Construction | 2/2-way single-chamber straight valve, servo-controlled | | | |
| Function | NC (normally closed) | | | |
| Fitting position | any, preferably with coil upwardly | | | |
| Media | cold and heated potable water are physically and chemically similar media | | | |
| T-Medium | 90 | °C max | ζ. | |
| T-Ambient | 70 (60 | °C max °C maxUSA and co MS.024, MS.025) | | |
| DN | 21 | mm | | |
| p-Operating | 0,3 - 10 | bar | | |
| Cv-value | 65 | l/min | | |
| Pressure surge | according to EN 60730 | | | |
| Coil type | MS.006, MS.024, MS.025 | | | |
| Nominal voltages | 220 - 240 110 110 - 127 24 12 24 12 | V AC V AC V AC V AC V DC V DC | 50-60 Hz 50 Hz 60 Hz 50/60 Hz 50/60 Hz | |
| | other voltage | es on re | quest | |
| Voltage tolerance | +10% -15% | | | |
| Duty cycle | 100% | | | |
| Nominal power | 8,5 W | 13 VA (AC only) | | |
| Protection Type | IP 00 up to IP 68 | | | |
| Coil connections | flat tabs 6,3 x 0,8 mm plug socket according to EN 175301-803 (IP65), several cable connections (IP67, IP68) | | | |
| Insulation class | F | according to EN 60730 | | |
| Protection class | I | according to EN 60730 (for incorporation in class I) | | |

1) Fixing possibility for self tapping screw Ø 4,2 2) Fixing groove

| Options | | | | | | | |
|----------|-------|------|--------|------|--------|--------|-------|
| Material | Inlet | | Outlet | | Length | Height | Depth |
| | ØA | A1 | ØB | B1 | L | Н | Т |
| | | | | | | | |
| PA 66 | G 1 | 23,0 | G1 | 23,0 | 103,0 | 91,0 | 52,0 |

| MS.006 (IP00) | |
|----------------------------|--|
| MS.024 (IP65) | |
| MS.025 (IP67, IP68) | |